

R

E502650

Features

- · Glass Passivated Chip Junction
- · High Surge Forward Current Capability
- Epoxy Meets UL 94 V-0 Flammability Rating
- Lead Free Finish/Rohs Compliant (Note1) ("P"Suffix Designates Compliant. See Ordering Information)
- Halogen Free Available Upon Request By Adding Suffix "-HF"

Maximum Ratings

- Operating Junction Temperature Range: -55°C to +150°C
- Storage Temperature Range: -55°C to +150°C
- Max Thermal Resistance: 1.0°C/W Junction to Case (Note 2)
- Max Thermal Resistance: 6.0°C/W Junction to Ambient (Note 2)
- Max Thermal Resistance: 3.0°C/W Junction to Lead (Note 2)
- Mounting Torque: 5in-lbs Maximum

MCC Part Number	Device Marking	Maximum Recurrent Peak Reverse Voltage	Maximum RMS Voltage	Maximum DC Blocking Voltage
GBU25005	GBU25005	50V	35V	50V
GBU2501	GBU2501	100V	70V	100V
GBU2502	GBU2502	200V	140V	200V
GBU2504	GBU2504	400V	280V	400V
GBU2506	GBU2506	600V	420V	600V
GBU2508	GBU2508	800V	560V	800V
GBU2510	GBU2510	1000V	700V	1000V

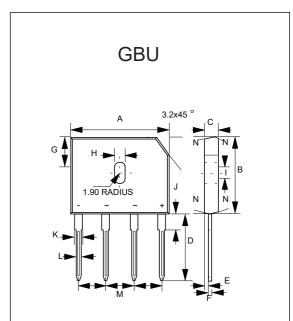
Electrical Characteristics @ 25°C Unless Otherwise Specified

Maximum Average Forward Current (With Heatsink)	I _{F(AV)}	25A	T _C = 98°C	
Peak Forward Surge Current	I _{FSM}	300A	8.3ms,Half Sine	
Maximum Instantaneous Forward Voltage	V _F	1.0V	I _{FM} =12.5A T _A = 25°C	
Maximum DC Reverse Current at Rated DC Blocking Voltage	I _R	10μΑ	T _A = 25°C	
Rating for Fusing	I ² t	373A ² s	t<8.3ms	
Dielectric Strength	V _{dis}	2.5KV	Terminals to Case, AC 1 Minute	

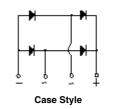
Note: 1. High Temperature Solder Exemption Applied, See EU Directive Annex 7a.

2. Device mounted on 75mm x 45mm x 5.5mm Aluminum Plate Heatsink.

25 Amp Single Phase Glass Passivated Bridge Rectifiers 50 to 1000 Volts



	DIMENSIONS					
DIM	INCHES		MM		NOTE	
DIIVI	MIN	MAX	MIN	MAX	NOTE	
Α	0.860	0.880	21.80	22.30		
В	0.720	0.740	18.30	18.80		
С	0.130	0.142	3.30	3.60		
D	0.690	0.717	17.50	18.20		
Е	0.030	0.039	0.76	1.00		
F	0.018	0.024	0.46	0.60		
G	0.290	0.310	7.40	7.90		
Н	0.140	0.160	3.50	4.10		
I	0.065	0.085	1.65	2.16		
J	0.060	0.096	1.52	2.45		
K	0.077	0.098	1.95	2.50		
L	0.040	0.050	1.02	1.27		
M	0.190	0.210	4.83	5.33		
N	7.0° TYPICAL					





Curve Characteristics

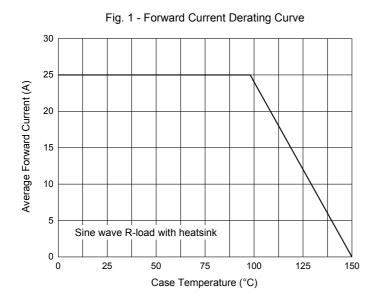


Fig. 3 - Typical Instantaneous Forward Characteristics

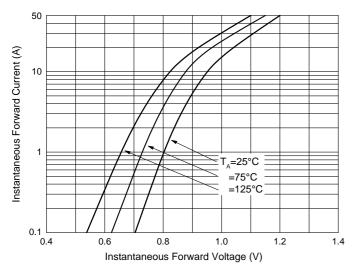
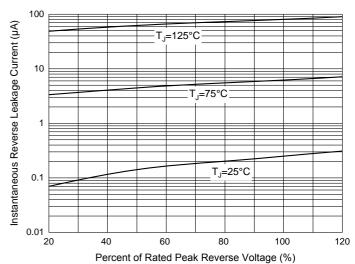


Fig. 2 - Maximum Non-Repetitive Peak Forward Surge
Current

350
250
200
150
8.3 ms Single Half Sine-Wave
100
Number of Cycles at 60 Hz

Fig. 4 - Typical Reverse Leakage Characteristics





Ordering Information

Device	Packing	
Part Number-BP	Bulk:20pcs/Tube,1Kpcs/Box,2Kpcs/Carton	

Note: Adding "-HF" Suffix For Halogen Free, eg. Part Number-BP-HF

IMPORTANT NOTICE

Micro Commercial Components Corp. reserves the right to make changes without further notice to any product herein to make corrections, modifications, enhancements, improvements, or other changes. **Micro Commercial Components Corp**. does not assume any liability arising out of the application or use of any product described herein; neither does it convey any license under its patent rights, nor the rights of others. The user of products in such applications shall assume all risks of such use and will agree to hold **Micro Commercial Components Corp**, and all the companies whose products are represented on our website, harmless against all damages. **Micro Commercial Components Corp**, products are sold subject to the general terms and conditions of commercial sale, as published at

https://www.mccsemi.com/Home/TermsAndConditions.

LIFE SUPPORT

MCC's products are not authorized for use as critical components in life support devices or systems without the express written approval of Micro Commercial Components Corporation.

CUSTOMER AWARENESS

Counterfeiting of semiconductor parts is a growing problem in the industry. Micro Commercial Components (MCC) is taking strong measures to protect ourselves and our customers from the proliferation of counterfeit parts. MCC strongly encourages customers to purchase MCC parts either directly from MCC or from Authorized MCC Distributors who are listed by country on our web page cited below. Products customers buy either from MCC directly or from Authorized MCC Distributors are genuine parts, have full traceability, meet MCC's quality standards for handling and storage. MCC will not provide any warranty coverage or other assistance for parts bought from Unauthorized Sources. MCC is committed to combat this global problem and encourage our customers to do their part in stopping this practice by buying direct or from authorized distributors.