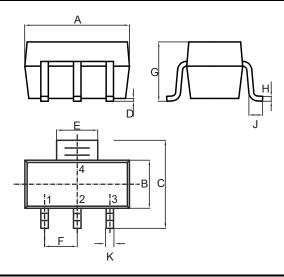


Mechanical Data

- Surface Mount Package
- Weight: 0.1160 grams (Approximate)
- Moisture Sensitivity Level 1
- Halogen Free. "Green" Device (Note 1)
- Epoxy Meets UL 94 V-0 Flammability Rating
- Lead Free Finish/RoHS Compliant (^{Note2}) ("P" Suffix Designates RoHS Compliant. See Ordering Information)

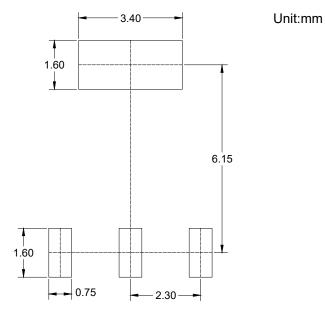
Note:1. free "Green" products are defined as those which contain <900ppm bromine, <900ppm chlorine (<1500ppm total Br + Cl) and <1000ppm antimony compounds. 2. High Temperature Solder Exemption Applied, see EU Directive Annex 7a.

Package Outline Dimensions




DIMENSIONS					
DIM	INCHES		Μ	М	NOTE
	MIN	MAX	MIN	MAX	NOTE
А	0.248	0.264	6.30	6.70	
В	0.130	0.146	3.30	3.70	
С	0.264	0.287	6.70	7.30	
D	0.001	0.004	0.02	0.10	
Е	0.114	0.122	2.90	3.10	
F	0.091		2.30		TYP.
G		0.071		1.80	
Н	0.009	0.014	0.23	0.35	
J	0.030		0.75		
К	0.026	0.033	0.66	0.84	

Suggested Solder Pad Layout



Notes:

1. The suggested land pattern dimensions have been provided for reference only. 2. For further information, please reference document IPC-7351A.



Package 3D Photo



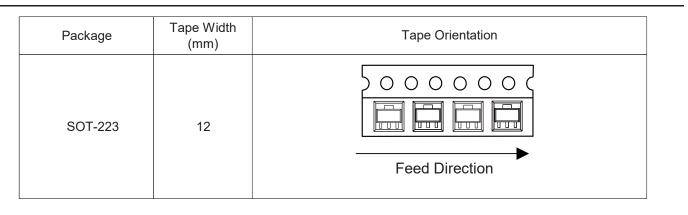
Packing Quantity

Package	Tape Width	Reel Size	Reel	BOX	Carton
	(mm)	(inch)	Quantity	Quantity	Quantity
SOT-223	12	13	2500	5K	25K

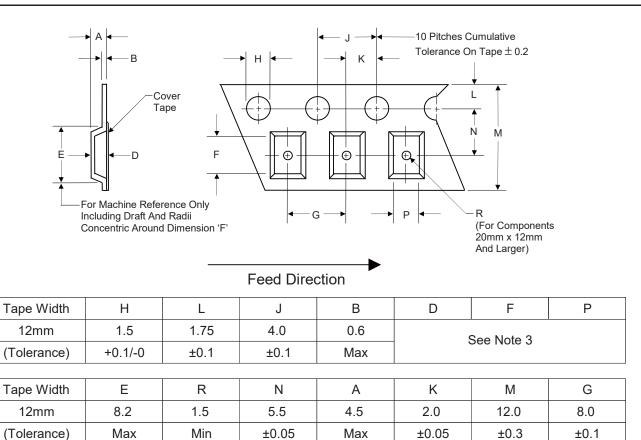
Note 1: These are minimum package quantities only. Minimum orders will differ. Contact the factory for more information on minimum order quantities.

Note 2: MCC Tape&reel products meets EIA-481 REV D specification.

Device Tape Orientation



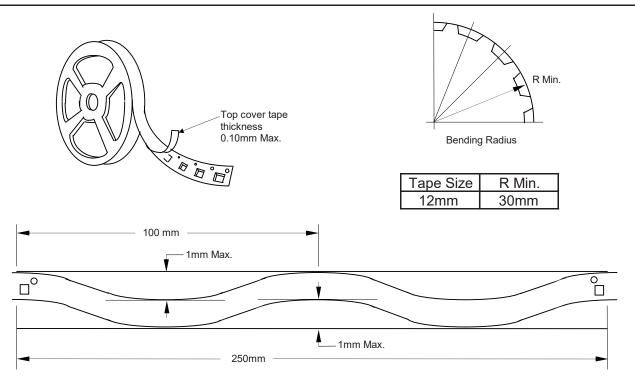
Embossed Carrier Tape Specifications



Note 3: D,E,F are determined by constant size. The clearance between the part and the tape cavity must be within 0.05mm min. to 0.65mm max. for 12mm tape.

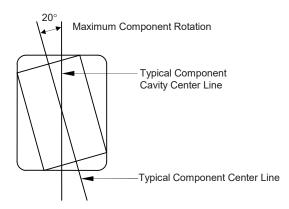


Embossed Carrier Tape Specifications

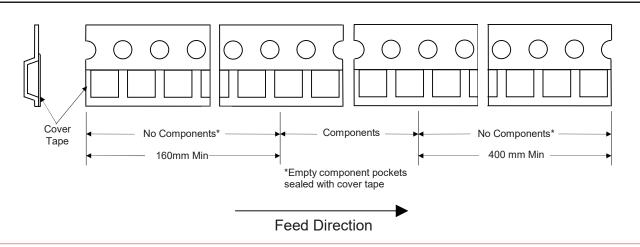


Camber (Top View)

Allowable camber to be 1mm/100mm non-accumulative over 250mm

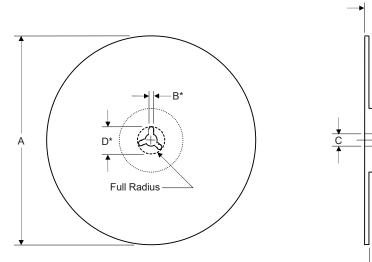


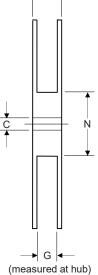
Start and Finish Specification





Surface Mount Reel Specifictions






Т

* Drive spoke dimensions optional. If drive spoke is used then asterisked dimensions apply.

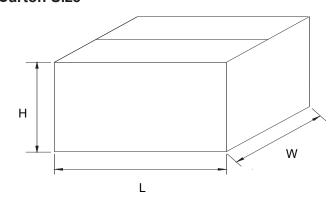
Tape Width	А	В	С	D	Ν	G	Т
12mm	330	1.5	13.0	20.2	55	12.4	18.4
(Tolerance)	±2.0	Min	±0.2	Min	Min	+2.0	Max

Dimensions

Inbox Size



Carton Size



Description	Dimension	Specification(mm typical)		
Length	L	370		
Width	W	340		
Height	Н	55		

Description	Dimension	Specification(mm typical)
Length	L	385
Width	W	365
Height	Н	315