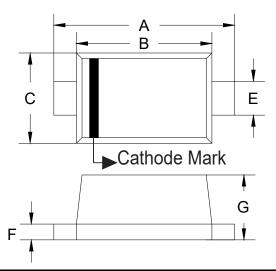


Mechanical Data

- Surface Mount Package
- Weight: 0.0020 grams (Approximate)
- Moisture Sensitivity Level 1
- Halogen Free. "Green" Device (Note 1)
- Epoxy Meets UL 94 V-0 Flammability Rating
- Lead Free Finish/RoHS Compliant (^{Note2}) ("P" Suffix Designates RoHS Compliant. See Ordering Information)

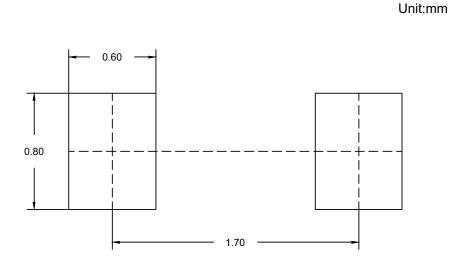
Note:1. free "Green" products are defined as those which contain <900ppm bromine, <900ppm chlorine (<1500ppm total Br + Cl) and <1000ppm antimony compounds. 2. High Temperature Solder Exemption Applied, see EU Directive Annex 7a.

Package Outline Dimensions




DIMENSIONS							
DIM	INCHES		M	М	NOTE		
	MIN	MAX	MIN	MAX	NOTE		
А	0.059	0.067	1.50	1.70			
В	0.043	0.051	1.10	1.30			
С	0.030	0.033	0.75	0.85			
Е	0.010	0.014	0.25	0.35			
F	0.003	800.0	0.08	0.20			
G	0.020	0.026	0.50	0.65			

Suggested Solder Pad Layout



Notes:

1. The suggested land pattern dimensions have been provided for reference only. 2. For further information, please reference document IPC-7351A.



Package 3D Photo



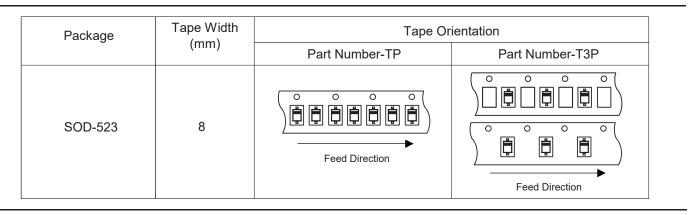
Packing Quantity

Package	Tape Width (mm)	Reel Size (inch)	Reel Quantity	BOX Quantity	Carton Quantity	Remark
SOD-523	Q	7	8000	80K	320K	Part Number-TP
30D-525	8 7	1	3000	30K	120K	Part Number-T3P

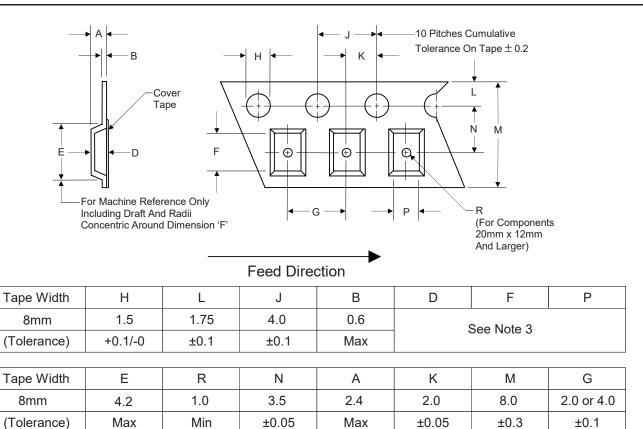
Note 1: These are minimum package quantities only. Minimum orders will differ. Contact the factory for more information on minimum order quantities.

Note 2: MCC Tape&reel products meets EIA-481 REV D specification.

Device Tape Orientation



Embossed Carrier Tape Specifications

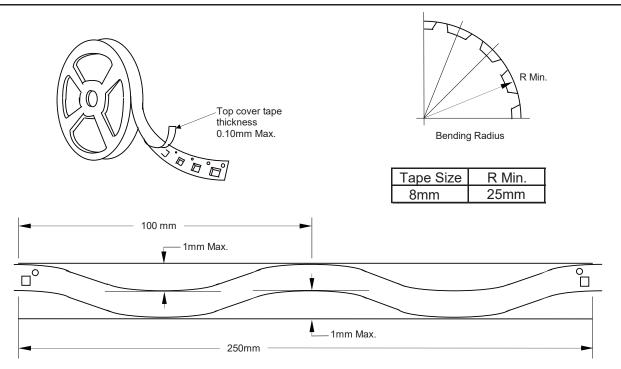


Note 3: D,E,F are determined by constant size. The clearance between the part and the tape cavity must be within 0.05mm min. to 0.50mm max. for 8mm tape.

Note 4: G=4.0mm is for the tape which is 3000pcs/reel with no skip.

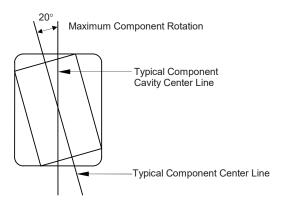


Embossed Carrier Tape Specifications

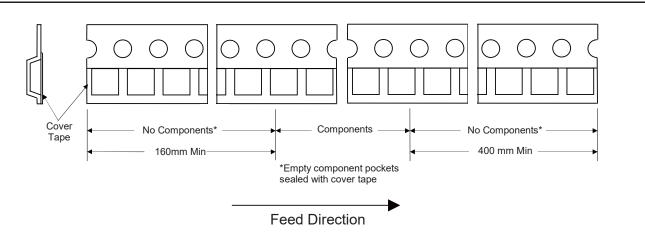


Camber (Top View)

Allowable camber to be 1mm/100mm non-accumulative over 250mm

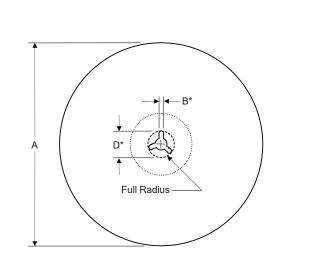


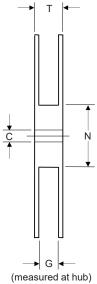
Start and Finish Specification





Surface Mount Reel Specifictions





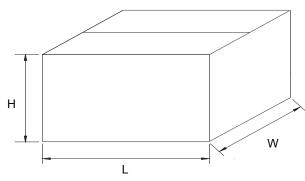
* Drive spoke dimensions optional. If drive spoke is used then asterisked dimensions apply.

Tape Width	А	В	С	D	Ν	G	Т
8mm	180	1.5	13.0	20.2	55	8.4	14.4
(Tolerance)	Max	Min	±0.2	Min	±5.0	+1.5	Max

Dimensions

Inbox Size

Carton Size



Dimonsion	Specification(mm typical)				
Dimension	General	MBB Bag			
L	187	227			
W	130	145			
Н	187	202			

Dimonsion	Specification(mm typical)				
Dimension	General	MBB Bag			
L	390	470			
W	275	305			
Н	207	223			