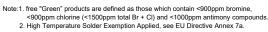



#### **Mechanical Data**

## Package 3D Photo

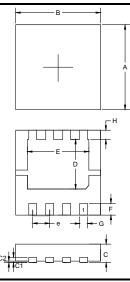
- Surface Mount Package
- Weight: 0.0280 grams (Approximate)
- Moisture Sensitivity Level 1
- Halogen Free. "Green" Device (Note 1)
- Epoxy Meets UL 94 V-0 Flammability Rating
- Lead Free Finish/RoHS Compliant (Note2) ("P" Suffix Designates RoHS Compliant. See Ordering Information)







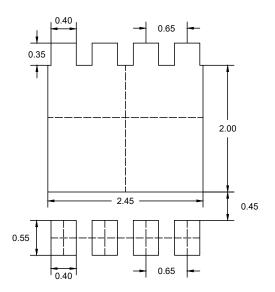
#### **Package Outline Dimensions**



DIMENSIONS						
DIM	INCHES		MM		NOTE	
DIIVI	MIN	MAX	MIN	MAX	NOTE	
Α	0.126	0.130	3.20	3.30		
В	0.126	0.130	3.20	3.30		
С	0.030	0.033	0.75	0.85		
C1	0.007	0.009	0.18	0.22		
C2		0.002		0.05		
D	0.071	0.079	1.80	2.00		
Е	0.087	0.098	2.20	2.50		
F	0.016	0.020	0.40	0.50		
G	0.010	0.014	0.25	0.35		
Η	0.012	0.016	0.30	0.40		
е	0.024	0.028	0.60	0.70		

## **Suggested Solder Pad Layout**





#### Notes:

- 1. The suggested land pattern dimensions have been provided for reference only.
- 2.For further information, please reference document IPC-7351A.



# **Packing Quantity**

Package	Tape Width (mm)	Reel Size (inch)	Reel Quantity	BOX Quantity	Carton Quantity
DFN3333	12	13	5000	10K	50K

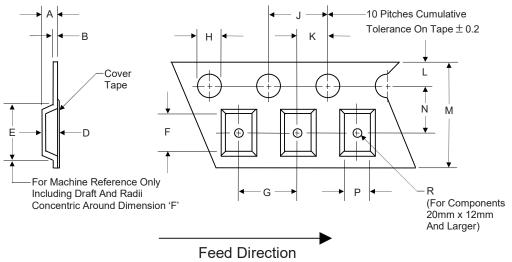
Note 1: These are minimum package quantities only. Minimum orders will differ. Contact the factory for more information on minimum order quantities.

Note 2: MCC Tape&reel products meets EIA-481 REV D specification.

# **Device Tape Orientation**

Package	Tape Width (mm)	Tape Orientation
DFN3333	12	Feed Direction

## **Embossed Carrier Tape Specifications**



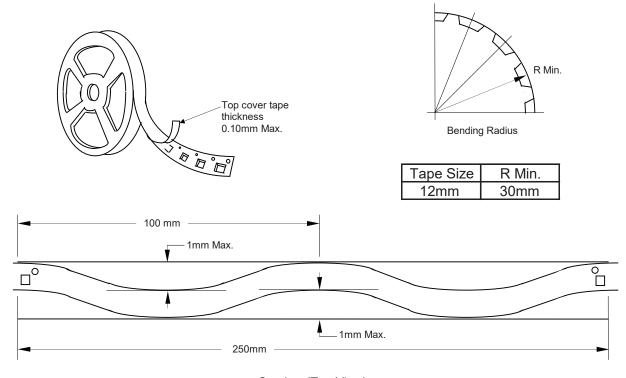
Tape Width	Н	L	J	В	D	F	Р
12mm	1.5	1.75	4.0	0.6	See Note 3		
(Tolerance)	+0.1/-0	±0.1	±0.1	Max	,	See Note 3	

Tape Width	E	R	N	А	K	М	G
12mm	8.2	1.5	5.5	4.5	2.0	12.0	8.0
(Tolerance)	Max	Min	±0.05	Max	±0.05	±0.3	±0.1

Note 3: D,E,F are determined by constant size. The clearance between the parrt and the tape cavity must be within 0.05mm min. to 0.65mm max. for 12mm tape.

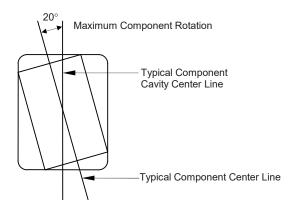


# **Embossed Carrier Tape Specifications**

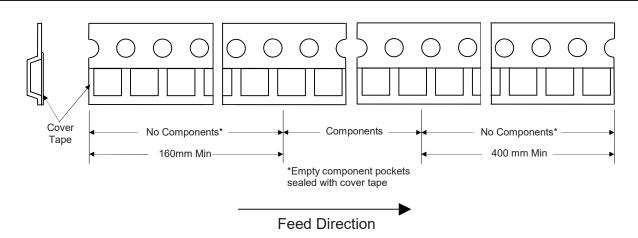


Camber (Top View)

Allowable camber to be 1mm/100mm non-accumulative over 250mm

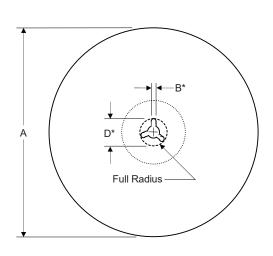


## Start and Finish Specification

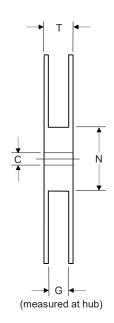




# **Surface Mount Reel Specifictions**



Min



\* Drive spoke dimensions optional. If drive spoke is used then asterisked dimensions apply.

±0.2

В	С	D	N	G	Т
1.5	13.0	20.2	55	12.4	18.4

Min

Min


#### **Dimensions**

Tape Width

(Tolerance)

12mm

## **Inbox Size**



Α

330

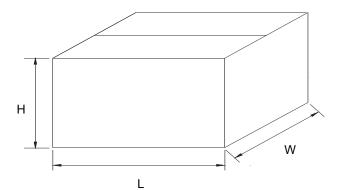
±2.0

Description	Dimension	Specification(mm typical)
Length	L	370
Width	W	340
Height	Н	55

+2.0

Max

#### **Carton Size**



Description	Dimension	Specification(mm typical)
Length	L	385
Width	W	365
Height	Н	315