

## Features

- For Surface Mount Applicationsin in Order to Optimize Board Space
- Low Profile Package
- Fast Response Time: Typical Less Than 1.0ps From 0 Volts to  $\mathrm{V}_{\mathrm{BR}}$  Minimum
- Halogen Free Available Upon Request By Adding Suffix "-HF"
- Moisture Sensitivity Level 1
- Epoxy Meets UL 94 V-0 Flammability Rating

## **Mechanical Data**

- Polarity: Color Band Denotes Positive end (cathode) Except Bidirectional
- Maximum Soldering Temperature: 260°C for 10 Seconds
- Case:JEDEC DO-214AC
- Terminals: Solderable Per MIL-STD-750, Method 2026

## **Maximum Ratings**

- Operating Junction Temperature Range: -55°C to +175°C
- Storage Temperature Range: -55°C to +175°C
- Typical Thermal Resistance: 100°C/W Junction to Ambient

Peak Pulse Power Surge Current with a 10/1000µs Waveform	I <sub>PP</sub>	1A	Note 1	
Peak Pulse Power Dissipation	P <sub>PP</sub>	400W	Note 1	

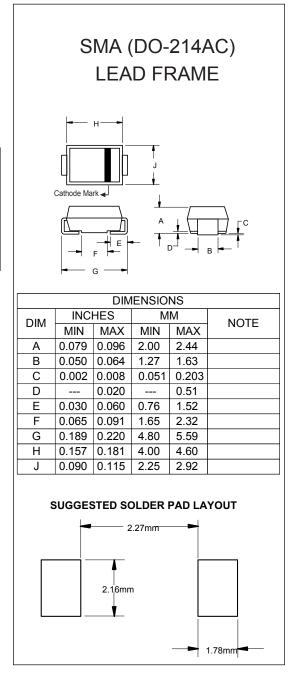
#### Note:

1. Non-repetitive current pulse, per Fig.3 and derated above  $T_A$ =25 °C per Fig.2.

Pin Configuration:



# 400 Watt TVS 220 to 350 Volts



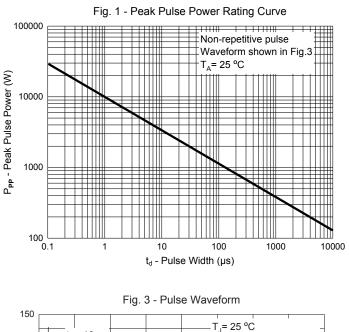


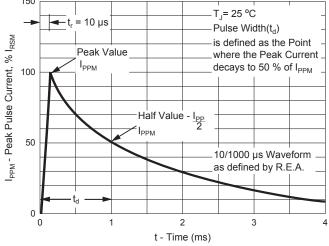
## Electrical Characteristics @ 25°C Unless Otherwise Specified

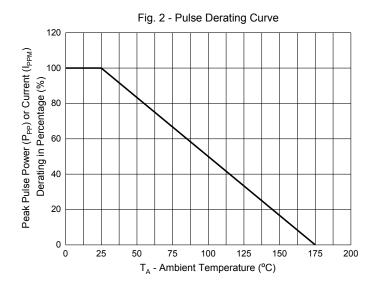
MCC PART NUMBER	REVERSE STAND-OFF VOLTAGE V <sub>WM</sub>	BREAKDOWN VOLTAGE V <sub>(BR)</sub> @ I <sub>T</sub> (VOLTS)		MAXIMUM CLAMPING VOLTAGE @ I <sub>PP</sub>	PEAK PULSE CURRENT I <sub>PP</sub>	MAXIMUM REVERSE LEAKAGE @V <sub>WM</sub> I <sub>D</sub>	MARKING CODE	
	(VOLTS)	MIN	MAX	I <sub>⊤</sub> (mA)	(VOLTS)	(AMPS)	μA	
SMAJP4KE220AL	185	209	231	1	328	1.3	1	220AL
SMAJP4KE250AL	214	237	263	1	344	1.2	1	250AL
SMAJP4KE300AL	256	285	315	1	414	1.0	1	300AL
SMAJP4KE350AL	300	332	368	1	482	0.9	1	350AL



## **Curve Characteristics**









## **Ordering Information**

Device	Packing		
Part Number-TP	Tape&Reel:5Kpcs/Reel		

Note : Adding "-HF" Suffix For Halogen Free, eg. Part Number-TP-HF

### \*\*\*IMPORTANT NOTICE\*\*\*

*Micro Commercial Components Corp.* reserves the right to make changes without further notice to any product herein to make corrections, modifications, enhancements, improvements, or other changes. *Micro Commercial Components Corp*. does not assume any liability arising out of the application or use of any product described herein; neither does it convey any license under its patent rights, nor the rights of others. The user of products in such applications shall assume all risks of such use and will agree to hold *Micro Commercial Components Corp*. and all the companies whose products are represented on our website, harmless against all damages. *Micro Commercial Components Corp*. products are sold subject to the general terms and conditions of commercial sale, as published at

https://www.mccsemi.com/Home/TermsAndConditions.

#### \*\*\*LIFE SUPPORT\*\*\*

MCC's products are not authorized for use as critical components in life support devices or systems without the express written approval of Micro Commercial Components Corporation.

#### \*\*\*CUSTOMER AWARENESS\*\*\*

Counterfeiting of semiconductor parts is a growing problem in the industry. Micro Commercial Components (MCC) is taking strong measures to protect ourselves and our customers from the proliferation of counterfeit parts. MCC strongly encourages customers to purchase MCC parts either directly from MCC or from Authorized MCC Distributors who are listed by country on our web page cited below. Products customers buy either from MCC directly or from Authorized MCC Distributors are genuine parts, have full traceability, meet MCC's quality standards for handling and storage. **MCC will not provide any warranty coverage or other assistance for parts bought from Unauthorized Sources**. MCC is committed to combat this global problem and encourage our customers to do their part in stopping this practice by buying direct or from authorized distributors.