

Features

- Lead Free Finish/RoHS Compliant(Note 1) ("P" Suffix Designates Compliant. See Ordering Information)
- · Glass Passivated Junction
- Epoxy Meets UL 94 V-0 Flammability Rating
- Halogen Free Available Upon Request By Adding Suffix "-HF"

1.0 Amp Super Fast Recovery Rectifiers 600 Volts

Maximum Ratings

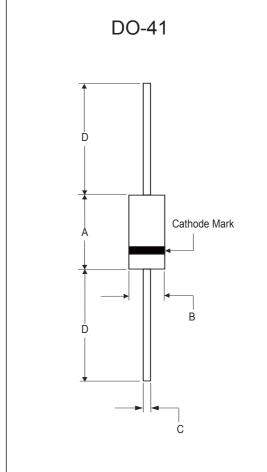
- Operating Junction Temperature Range: -55°C to +150°C
- Storage Temperature Range: -55°C to +150°C
- Typical Thermal Resistance: 80°C/W Junction to Ambient
- Typical Thermal Resistance: 20°C/W Junction to Lead

MCC Part Number	Device Marking	Maximum Recurrent Peak Reverse Voltage	DMC	Maximum DC Blocking Voltage
SF18GL	SF18GL	600V	420V	600V

Electrical Characteristics @ 25°C Unless Otherwise Specified

			•
Average Forward Current	I _{F(AV)}	1.0A	T _A =55°C
Maximum Surge Current	I _{FSM}	35A	8.3ms,Half Sine
Max Peak Forward Voltage	V _{FM}	1.25V	I _F =1.0A;
Max Peak Reverse Current	I _{RM}	5.0μA 150μA	T _J =25°C; T _J =150°C
Typical Junction Capacitance	CJ	15pF	V _R = 4.0V;f =1MHz
Maximum Reverse Recovery Time	t _{rr}	50ns	I _F =0.5A; I _R =1.0A; I _{RR} =0.25A

Note: 1. High Temperature Solder Exemptions Applied, See EU Directive Annex 7a.



DIMENSIONS							
DIM	INCHES		MM		NOTE		
וועו	MIN	MAX	MIN	MAX	NOTE		
Α	0.160	0.205	4.10	5.20			
В	0.080	0.107	2.00	2.70	Ф		
С	0.028	0.035	0.71	0.90	Ф		
D	1.000		25.40				

100



Curve Characteristics

Fig. 1 - Forward Current Derating Curve 1.2 1.0 Average Forward Current (A) 0.8 0.6 0.4 0.2 Resistive or Inductive Load 0.0 0 25 75 100 125 150 Ambient Temperature (°C)

Fig. 3 - Typical Instantaneous Forward Characteristics

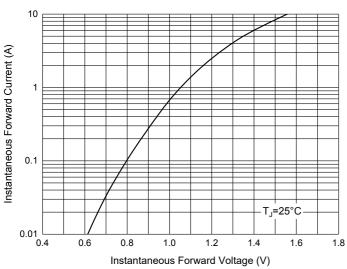
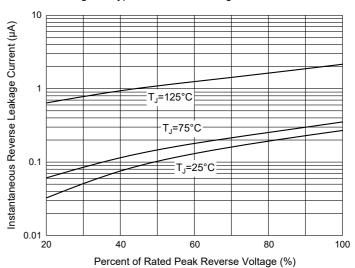


Fig. 2 - Maximum Non-Repetitive Peak Forward Surge Current 40 35 Peak Forward Surge Current (A) 30 25 20 15 10 5

8.3 ms Single Half Sine-Wave

Fig. 4 - Typical Reverse Leakage Characteristics

Number of Cycles at 60 Hz





Ordering Information

Device	Packing		
(Part Number)-TP	Tape&Reel: 5Kpcs/Reel		
(Part Number)-AP	Ammo Packing: 5Kpcs/Ammo Box		
(Part Number)-BP	Bulk:1Kpcs/Box,50Kpcs/Carton		

Note: Adding "-HF" Suffix For Halogen Free, eg. Part Number-TP-HF

IMPORTANT NOTICE

Micro Commercial Components Corp. reserves the right to make changes without further notice to any product herein to make corrections, modifications, enhancements, improvements, or other changes. **Micro Commercial Components Corp.** does not assume any liability arising out of the application or use of any product described herein; neither does it convey any license under its patent rights, nor the rights of others. The user of products in such applications shall assume all risks of such use and will agree to hold **Micro Commercial Components Corp.** and all the companies whose products are represented on our website, harmless against all damages. **Micro Commercial Components Corp.** products are sold subject to the general terms and conditions of commercial sale, as published at

https://www.mccsemi.com/Home/TermsAndConditions.

LIFE SUPPORT

MCC's products are not authorized for use as critical components in life support devices or systems without the express written approval of Micro Commercial Components Corporation.

CUSTOMER AWARENESS

Counterfeiting of semiconductor parts is a growing problem in the industry. Micro Commercial Components (MCC) is taking strong measures to protect ourselves and our customers from the proliferation of counterfeit parts. MCC strongly encourages customers to purchase MCC parts either directly from MCC or from Authorized MCC Distributors who are listed by country on our web page cited below. Products customers buy either from MCC directly or from Authorized MCC Distributors are genuine parts, have full traceability, meet MCC's quality standards for handling and storage. MCC will not provide any warranty coverage or other assistance for parts bought from Unauthorized Sources. MCC is committed to combat this global problem and encourage our customers to do their part in stopping this practice by buying direct or from authorized distributors.