

FL E502650

Features

- Low Forward Voltage and Any Mounting Position
- Surge Overload Rating of 250 Amps
- · Silver Plated Copper Leads
- Epoxy Meets UL 94 V-0 Flammability Rating
- Lead Free Finish/RoHS Compliant (Note1) ("P"Suffix Designates Compliant. See Ordering Information)

Maximum Ratings

- Operating Junction Temperature Range: -55°C to +125°C
- Storage Temperature Range: -55°C to +150°C
- Thermal Resistance: 21°C/W Junction to Ambient

Mechanical Data

• Mounting Torque: 4.5in-lbs Maximum

• Mounting Hole: #6 Screw

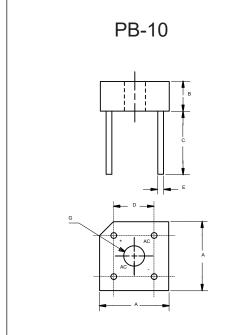
MCC Part Number	Device Marking	Maximum Recurrent Peak Reverse Voltage	Maximum RMS Voltage	Maximum DC Blocking Voltage
PB805	PB805	50V	35V	50V
PB81	PB81	100V	70V	100V
PB82	PB82	200V	140V	200V
PB84	PB84	400V	280V	400V
PB86	PB86	600V	420V	600V
PB88	PB88	800V	560V	800V
PB810	PB810	1000V	700V	1000V

Electrical Characteristics @ 25°C Unless Otherwise Specified

Average Forward Current	I _{F(AV)}	8.0A	Tc = 50°C	
Peak Forward Surge Current	I _{FSM}	220A	8.3ms, Half Sine	
Maximum Forward Voltage Drop Per Element	V _F	1.1V	I _F = 4.0A T _J = 25°C	
Maximum DC Reverse Current at Rated DC Blocking Voltage	I _R	10μA 0.5mA	T _J = 25°C T _J = 100°C	

Note: 1. High Temperature Solder Exemption Applied, see EU Directive Annex Notes 7

8 Amp Single Phase Bridge Rectifier 50 to 1000 Volts



DIMENSIONS							
DIM	INCHES		MM		NOTE		
	MIN	MAX	MIN	MAX	NOTE		
Α	0.730	0.770	18.50	19.56	2PL		
В	0.250	0.300	6.35	7.60			
С	0.750		19.10				
D	0.480	0.520	12.20	13.20	2PL		
Е	0.050		1.27		4PL/TYP		
G	HOLE FOR NO 6 SCREW			Ф			



Curve Characteristics

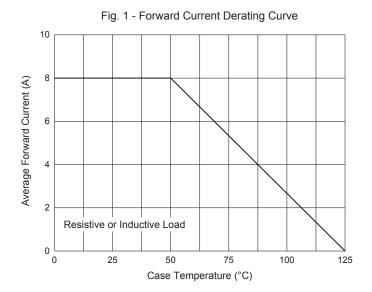


Fig. 3 - Typical Instantaneous Forward Characteristics

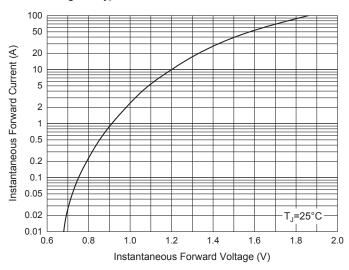


Fig. 2 - Maximum Non-Repetitive Peak Forward Surge
Current

250

200

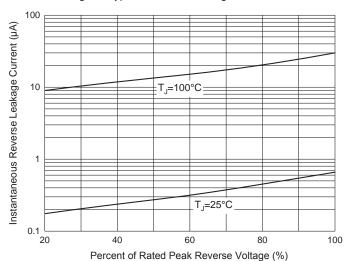
150

8.3 ms Single Half Sine-Wave

0

Number of Cycles at 60 Hz

Fig. 4 - Typical Reverse Leakage Characteristics





Ordering Information

Device	Packing	
Part Number-BP	Bulk; 200Pcs/Box, 2000Pcs/Ctn	

IMPORTANT NOTICE

Micro Commercial Components Corp. reserves the right to make changes without further notice to any product herein to make corrections, modifications, enhancements, improvements, or other changes. **Micro Commercial Components Corp**. does not assume any liability arising out of the application or use of any product described herein; neither does it convey any license under its patent rights, nor the rights of others. The user of products in such applications shall assume all risks of such use and will agree to hold **Micro Commercial Components Corp**, and all the companies whose products are represented on our website, harmless against all damages. **Micro Commercial Components Corp**, products are sold subject to the general terms and conditions of commercial sale, as published at

https://www.mccsemi.com/Home/TermsAndConditions.

LIFE SUPPORT

MCC's products are not authorized for use as critical components in life support devices or systems without the express written approval of Micro Commercial Components Corporation.

CUSTOMER AWARENESS

Counterfeiting of semiconductor parts is a growing problem in the industry. Micro Commercial Components (MCC) is taking strong measures to protect ourselves and our customers from the proliferation of counterfeit parts. MCC strongly encourages customers to purchase MCC parts either directly from MCC or from Authorized MCC Distributors who are listed by country on our web page cited below. Products customers buy either from MCC directly or from Authorized MCC Distributors are genuine parts, have full traceability, meet MCC's quality standards for handling and storage. MCC will not provide any warranty coverage or other assistance for parts bought from Unauthorized Sources. MCC is committed to combat this global problem and encourage our customers to do their part in stopping this practice by buying direct or from authorized distributors.