



Micro Commercial Components

Micro Commercial Components 20736 Marilla Street Chatsworth CA 91311

Phone: (818) 701-4933 Fax: (818) 701-4939

MUR1505 THRU MUR1560

Features

- Glass passivated chip
- · Super fast switching time for hight efficiency
- Low reverse leakage current
- High surge capacity
- Case Material: Molded Plastic. UL Flammability Classification Rating 94V-0

Maximum Ratings

- Operating Temperature: 55°C to +155°C
- Storage Temperature: 55°C to +155°C

MCC Catalog Number	Device Marking	Maximum Recurrent Peak Reverse Voltage	Maximum RMS Voltage	Maximum DC Blocking Voltage
MUR1505	MUR1505	50V	35V	50V
MUR1510	MUR1510	100V	70V	100V
MUR1520	MUR1520	200V	140V	200V
MUR1540	MUR1540	400V	280V	400V
MUR1560	MUR1560	600V	420V	600V

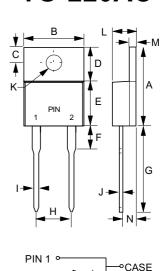
Electrical Characteristics @ 25°C Unless Otherwise Specified

Average Forward Current	I _{F(AV)}	15.0A	T _C = 110°C
Peak Forward Surge Current	I _{FSM}	150A	8.3ms, half sine
Maximum Forward Voltage Drop Per Element 1505-1520 1540-1560	V _F	1.25V 2.0 V	I _{FM} = 15A T _J = 25°C
Maximum DC Reverse Current At Rated DC Blocking Voltage	I _R	10μA 1000μA	T _J = 25°C T _J = 100°C
Maximum Reverse Recovery Time 1505-1520 1540-1560	T _{rr}	35ns 60ns	I _F =0.5A, I _r =1.0A, I _{rr} =0.25A
Typical Junction Capacitance	С	160pF	Measured at 1.0MHz, V _R =4.0V

^{*}Pulse Test: Pulse Width 300µsec, Duty Cycle 2%

15 Amp Super Fast Glass Passivated Rectifier 50 to 600 Volts

TO-220AC



PIN 2 ⊶

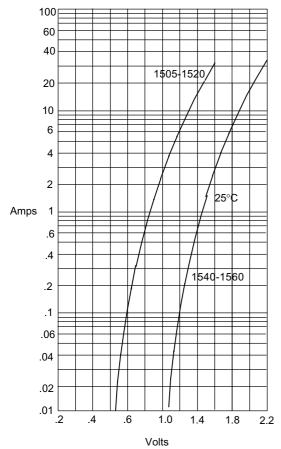
DIMENSIONS								
	INCHES		ММ					
DIM	MIN	MAX	MIN	MAX	NOTE			
Α	.560	.625	14.22	15.88				
В	.380	.420	9.65	10.67				
С	.100	.135	2.54	3.43				
D	.230	.270	5.84	6.86				
П	.380	.420	9.65	10.67				
F		.250		6.35				
G	.500	.580	12.70	14.73				
I	.190	.210	4.83	5.33				
	.020	.045	0.51	1.14				
J	.012	.025	0.30	0.64				
K	.139	.161	3.53	4.09	Ø			
L	.140	.190	3.56	4.83				
M	.045	.055	1.14	1.40				
N	.080	.115	2.03	2.92				
•				•				

MUR1505 thru MUR1560

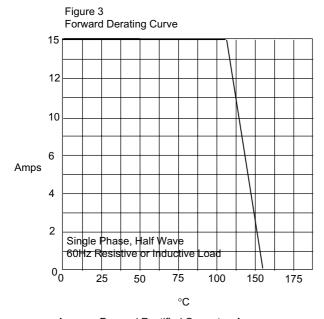


Micro Commercial Components

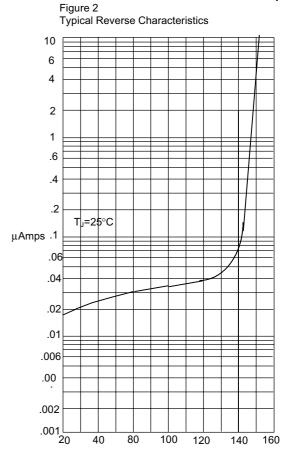
Figure 1 Typical Forward Characteristics



Instantaneous Forward Current - Amperes versus Instantaneous Forward Voltage - Volts



Average Forward Rectified Current - Amperesversus Case Temperature -°C



Instantaneous Reverse Leakage Current - MicroAmperes versus Percent Of Rated Peak Reverse Voltage - Volts

120

140

160

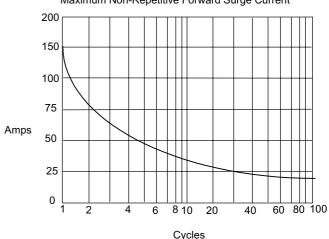
100

Volts

40

80

Figure 4 Maximum Non-Repetitive Forward Surge Current



Peak Forward Surge Current - Amperes/ersus Number Of Cycles At 60Hz - Cycles



Micro Commercial Components

IMPORTANT NOTICE

Micro Commercial Components Corp. reserves the right to make changes without further notice to any product herein to make corrections, modifications, enhancements, improvements, or other changes.
Micro Commercial Components Corp. does not assume any liability arising out of the application or use of any product described herein; neither does it convey any license under its patent rights, nor the rights of others. The user of products in such applications shall assume all risks of such use and will agree to hold Micro Commercial Components Corp. and all the companies whose products are represented on our website, harmless against all damages.

APPLICATIONS DISCLAIMER

Products offer by *Micro Commercial Components Corp* . are not intended for use in Medical,

Aerospace or Military Applications.