Obsolete



Micro Commercial Components



Micro Commercial Components 20736 Marilla Street Chatsworth CA 91311 Phone: (818) 701-4933 Fax: (818) 701-4939

Features

- Lead Free Finish/Rohs Compliant (Note1) ("P"Suffix designates Compliant. See ordering information)
- Small surface mounting type(Quadro Melf)
- High reliability
- Low reverse curent and low forward voltage
- Epoxy meets UL 94 V-0 flammability rating
- Moisture Sensitivity Level 1

Applications

• Low current rectification and high speed switching

Maximum Ratings*

Parameter	Symbol	Value	Units
Repetitive peak reverse voltage			
LS103A	V _R	40	V
LS103B		30	V
LS103C		20	V
Power Dissipation at $T_{amb}=25^{\circ}C$	P _D	400	mW
Forward current	I _{FM}	350	mA
Repetitive peak forward current $t_p{\leqslant}1s$	I _{FRM}	1	А
Storage Temperature Range	T _{STG}	-65 to 175	°C
Thermal Resistance(Junction to Ambient)	R _{thJA}	300	K/W

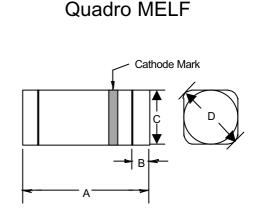
Electrical Characteristics @ 25°C Unless Otherwise Specified

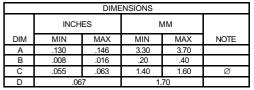
	Symbol	Maximum	Unit		
Forward Voltage I _F =20mA I _F =200mA	V _F	0.37 0.60	V		
$\begin{array}{ll} \mbox{Reverse current} & \\ V_R{=}30V & LS103A \\ V_R{=}20V & LS103B \\ V_R{=}10V & LS103C \end{array}$	I _R	5 5 5	uA		
Diode capacitance V _R =V _F =0,f=1MHz	C _D	50	pF		
Reverse recovery time I⊧=I _R =20mA to 0.1I _R	t _{rr}	10	ns		

Note: 1. Lead in Glass Exemption Applied, see EU Directive Annex 7(C)-I.

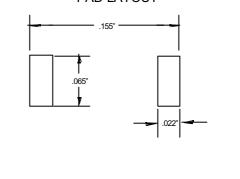
LS103A LS103B LS103C

350mA Schottky Barrier Diode 20~40Volt





SUGGESTED SOLDER PAD LAYOUT



www.mccsemi.com



Characteristics (T_j =25°C unless otherwise specified)

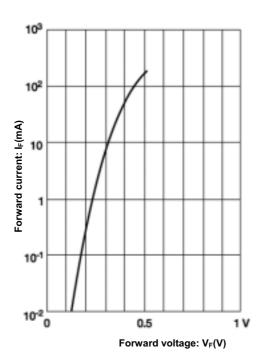


Figure 1. Typical variation of forward current vs. forward voltage for primary conduction through the schottky barrier

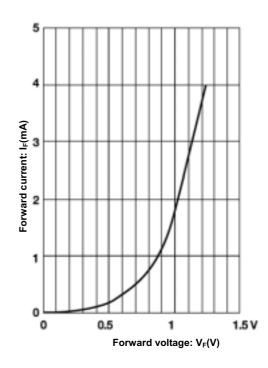


Figure 2. Typical high current forward conduction curve t_p=300ms, duty cycle=2%

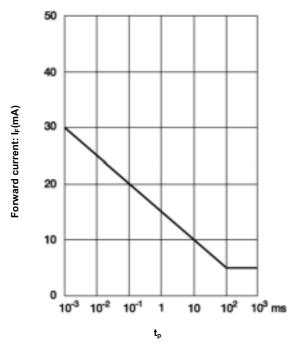
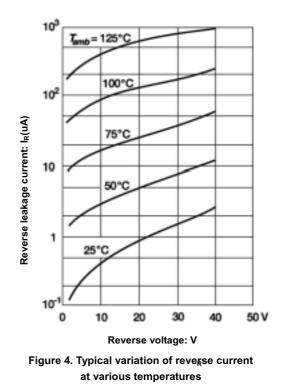


Figure 3. Typical non repetitive forward surge current vs. pulse width



www.mccsemi.com



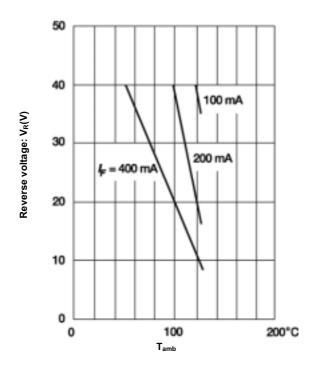


Figure 5. Blocking voltage duration vs. temperature at various average forward current

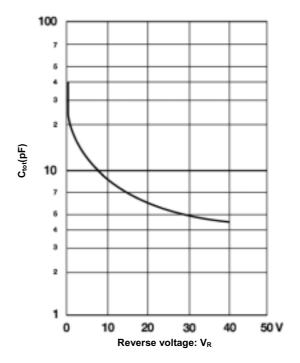


Figure 6. Typical capacitance vs. reverse voltage



Ordering Information :

Device	Packing
Part Number-TP	Tape&Reel: 2.5Kpcs/Reel

*****IMPORTANT NOTICE*****

Micro Commercial Components Corp. reserves the right to make changes without further notice to any product herein to make corrections, modifications, enhancements, improvements, or other changes. *Micro Commercial Components Corp*. does not assume any liability arising out of the application or use of any product described herein; neither does it convey any license under its patent rights, nor the rights of others. The user of products in such applications shall assume all risks of such use and will agree to hold *Micro Commercial Components Corp*. and all the companies whose products are represented on our website, harmless against all damages.

LIFE SUPPORT

MCC's products are not authorized for use as critical components in life support devices or systems without the express written approval of Micro Commercial Components Corporation.

CUSTOMER AWARENESS

Counterfeiting of semiconductor parts is a growing problem in the industry. Micro Commercial Components (MCC) is taking strong measures to protect ourselves and our customers from the proliferation of counterfeit parts. MCC strongly encourages customers to purchase MCC parts either directly from MCC or from Authorized MCC Distributors who are listed by country on our web page cited below. Products customers buy either from MCC directly or from Authorized MCC Distributors are genuine parts, have full traceability, meet MCC's quality standards for handling and storage. **MCC will not provide any warranty coverage or other assistance for parts bought from Unauthorized Sources.** MCC is committed to combat this global problem and encourage our customers to do their part in stopping this practice by buying direct or from authorized distributors.

www.mccsemi.com