

# **Features**

- Halogen Free Available Upon Request By Adding Suffix "-HF"
- Lead Free Finish/RoHS Compliant(Note 1) ("P" Suffix Designates Compliant. See Ordering Information)
- Epoxy Meets UL 94 V-0 Flammability Rating
- High Surge Forward Current Capability
- Glass Passivated Chip Junction

# 15 Amp General Purpose Rectifier 1500 Volts

# Maximum Ratings @ 25°C (Unless Otherwise Specified)

Parameter	Symbol	Value	Unit
Peak Repetitive Reverse Voltage	$V_{RRM}$		
Working Peak Reverse Voltage	$V_{RWM}$	1500	V
DC Blocking Voltage	$V_R$		
RMS Reverse Voltage	V <sub>RMS</sub>	1050	V
Average Rectified Forward Current	I <sub>F(AV)</sub>	15	Α
Non-Repetitive Peak Surge Current @8.3ms Half Sine Wave	I <sub>FSM</sub>	200	А
Current Squared Time @ 1ms≤t≤8.3ms	l²t	166	A <sup>2</sup> s

# **Marking Code**

Part Number	Marking Code
GP1515	GP1515

# **Internal Structure**

Pin	Description	Simplified Outline	Graphic Symbol
1	Cathode		
2	Anode	MCC.	PIN 1 ⊶
		GP1515	PIN 2 ○ ► CASE

Note: 1. High Temperature Solder Exemption Applied, See EU Directive Annex 7a.

# TO-220AC

DIMENSIONS						
DIM	INCHES		MM		NOTE	
DIIVI	MIN	MAX	MIN	MAX	NOTE	
Α	0.560	0.625	14.22	15.88		
В	0.380	0.420	9.65	10.67		
С	0.100	0.135	2.54	3.43		
D	0.230	0.270	5.84	6.86		
F		0.250		6.35		
G	0.500	0.580	12.70	14.73		
Н	0.190	0.210	4.83	5.33		
I	0.020	0.045	0.51	1.14		
J	0.012	0.025	0.30	0.64		
K	0.139	0.161	3.53	4.09	Ф	
L	0.140	0.190	3.56	4.83		
М	0.045	0.055	1.14	1.40		
N	0.080	0.115	2.03	2.92		



# **Thermal characteristics**

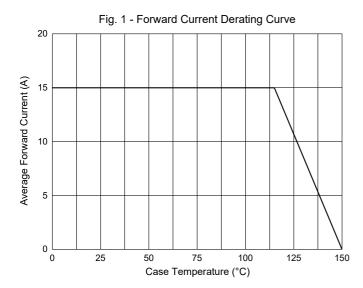
Symbol	Parameter	Conditions	Min	Тур	Max	Unit
T <sub>J</sub>	Operating Junction Temperature Range		-55		150	°C
T <sub>stg</sub>	Storage Temperature Range		-55		150	°C
Rth <sub>(J-C)</sub>	Thermal Resistance from Junction to Case			2		°C/W

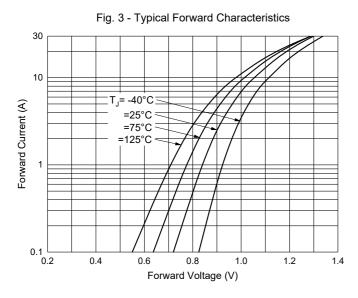
# Electrical Characteristics @ 25°C Unless Otherwise Specified

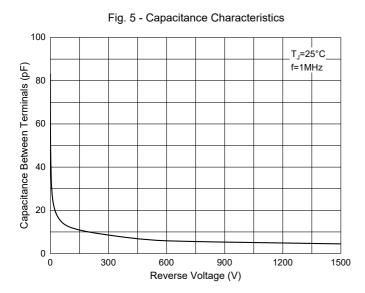
Parameter	Symbol	Test Conditions	Min	Тур	Max	Unit
Forward Voltage	V <sub>F</sub>	I <sub>F</sub> =15A;T <sub>J</sub> =25°C		1.12	1.20	V
		I <sub>F</sub> =15A;T <sub>J</sub> =125°C		1.05	1.10	V
Reverse Current	I <sub>R</sub>	V <sub>R</sub> =1500V;T <sub>J</sub> =25°C			5	
		V <sub>R</sub> =1500V;T <sub>J</sub> =125°C			100	uA
Junction Capacitance	CJ	V <sub>R</sub> =4V;f=1MHz;T <sub>J</sub> =25°C		40		pF

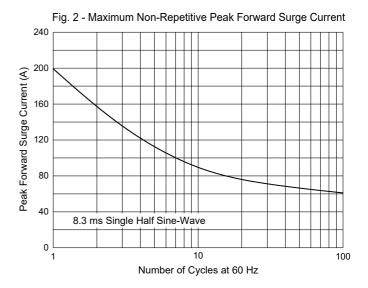


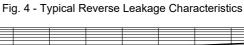
# **Curve Characteristics**

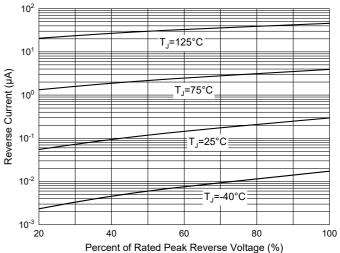














# **Ordering Information**

Device	Packing		
Part Number-BP	Bulk:50pcs/Tube,1Kpcs/Box,5Kpcs/Carton		

Note: Adding "-HF" Suffix For Halogen Free, eg. Part Number-BP-HF

### \*\*\*IMPORTANT NOTICE\*\*\*

**Micro Commercial Components Corp.** reserves the right to make changes without further notice to any product herein to make corrections, modifications, enhancements, improvements, or other changes. **Micro Commercial Components Corp.** does not assume any liability arising out of the application or use of any product described herein; neither does it convey any license under its patent rights, nor the rights of others. The user of products in such applications shall assume all risks of such use and will agree to hold **Micro Commercial Components Corp.** and all the companies whose products are represented on our website, harmless against all damages. **Micro Commercial Components Corp.** products are sold subject to the general terms and conditions of commercial sale, as published at

# https://www.mccsemi.com/Home/TermsAndConditions.

## \*\*\*LIFE SUPPORT\*\*\*

MCC's products are not authorized for use as critical components in life support devices or systems without the express written approval of Micro Commercial Components Corporation.

# \*\*\*CUSTOMER AWARENESS\*\*\*

Counterfeiting of semiconductor parts is a growing problem in the industry. Micro Commercial Components (MCC) is taking strong measures to protect ourselves and our customers from the proliferation of counterfeit parts. MCC strongly encourages customers to purchase MCC parts either directly from MCC or from Authorized MCC Distributors who are listed by country on our web page cited below. Products customers buy either from MCC directly or from Authorized MCC Distributors are genuine parts, have full traceability, meet MCC's quality standards for handling and storage. MCC will not provide any warranty coverage or other assistance for parts bought from Unauthorized Sources. MCC is committed to combat this global problem and encourage our customers to do their part in stopping this practice by buying direct or from authorized distributors.