

91

E502650

Features

- Lead Free Finish/RoHS Compliant (Note1) ("P"Suffix Designates Compliant. See Ordering Information)
- Epoxy Meets UL 94 V-0 Flammability Rating
- Any Mounting Position
- With Heat Sink On Top

Maximum Ratings

- Operating Junction Temperature Range: -55°C to +150°C
- Storage Temperature Range: -55°C to +150°C
- Thermal Resistance:1.35°C/W Junction To Case With Heatsink

Mechanical Data

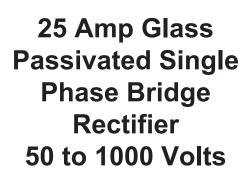
- Mounting Torque: 8.0 in-lbs Maximum
- Mounting Hole For #10 Screw

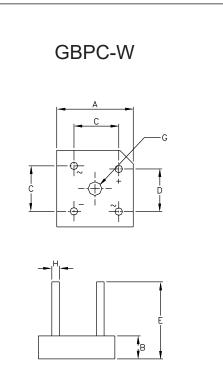
MCC Part Number	Device Marking	Maximum Recurrent Peak Reverse Voltage	Maximum RMS Voltage	Maximum DC Blocking Voltage
GBPC25005W	GBPC25005W	50V	35V	50V
GBPC2501W	GBPC2501W	100V	70V	100V
GBPC2502W	GBPC2502W	200V	140V	200V
GBPC2504W	GBPC2504W	400V	280V	400V
GBPC2506W	GBPC2506W	600V	420V	600V
GBPC2508W	GBPC2508W	800V	560V	800V
GBPC2510W	GBPC2510W	1000V	700V	1000V

Electrical Characteristics @ 25°C Unless Otherwise Specified

Average Forward Current	I _{F(AV)}	25A	T _C = 60°C
Peak Forward Surge Current	I _{FSM}	300A	8.3ms, Half Sine
Maximum Forward Voltage Drop Per Element	V _F	1.1V	I _{FM} = 12.5A Per Element; T _J = 25°C
Maximum DC Reverse Current At Rated DC Blocking Voltage	I _R	5μΑ 500μΑ	T _J = 25°C T _J = 125°C

Note: 1. High Temperature Solder Exemption Applied, See EU Directive Annex Notes 7a





	DIMENSIONS					
DIM	INCHES		MM		NOTE	
	MIN	MAX	MIN	MAX	NOTE	
Α	1.110	1.142	28.20	29.00		
В	0.425	0.445	10.80	11.30		
С	0.673	0.752	17.10	19.10		
D	0.410	0.490	10.40	12.40		
E	1.180		30.00			
Н	0.038	0.042	0.97	1.07		
G	0.200	0.220	5.08	5.59		



Curve Characteristics

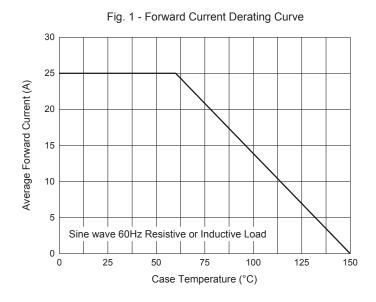
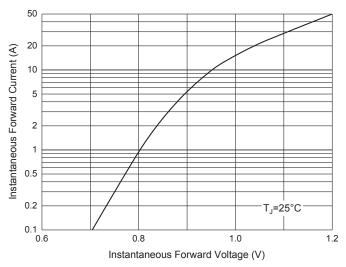


Fig. 3 - Typical Instantaneous Forward Characteristics



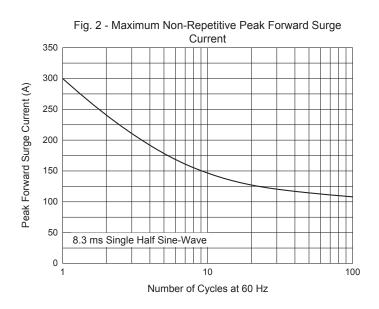
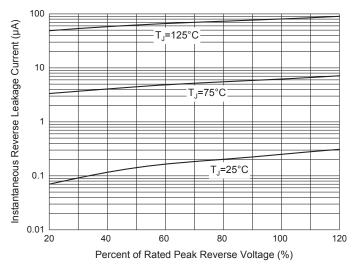


Fig. 4 - Typical Reverse Leakage Characteristics





Ordering Information

Device		Packing	
	Part Number-BP	Bulk:50pcs/Box,400pcs/Carton	

IMPORTANT NOTICE

Micro Commercial Components Corp. reserves the right to make changes without further notice to any product herein to make corrections, modifications, enhancements, improvements, or other changes. *Micro Commercial Components Corp*. does not assume any liability arising out of the application or use of any product described herein; neither does it convey any license under its patent rights, nor the rights of others. The user of products in such applications shall assume all risks of such use and will agree to hold *Micro Commercial Components Corp*. and all the companies whose products are represented on our website, harmless against all damages. *Micro Commercial Components Corp*. products are sold subject to the general terms and conditions of commercial sale, as published at

https://www.mccsemi.com/Home/TermsAndConditions.

LIFE SUPPORT

MCC's products are not authorized for use as critical components in life support devices or systems without the express written approval of Micro Commercial Components Corporation.

CUSTOMER AWARENESS

Counterfeiting of semiconductor parts is a growing problem in the industry. Micro Commercial Components (MCC) is taking strong measures to protect ourselves and our customers from the proliferation of counterfeit parts. MCC strongly encourages customers to purchase MCC parts either directly from MCC or from Authorized MCC Distributors who are listed by country on our web page cited below. Products customers buy either from MCC directly or from Authorized MCC Distributors are genuine parts, have full traceability, meet MCC's quality standards for handling and storage. **MCC will not provide any warranty coverage or other assistance for parts bought from Unauthorized Sources**. MCC is committed to combat this global problem and encourage our customers to do their part in stopping this practice by buying direct or from authorized distributors.