



**Micro Commercial Components** 

Micro Commercial Components 20736 Marilla Street Chatsworth CA 91311

Phone: (818) 701-4933 Fax: (818) 701-4939

# 2W005 THRU 2W10

### **Features**

- Low Profile Package
- Any Mounting Position
- Silver Plated Copper Leads
- Surge Overload Rating Of 60 Amps
- UL Recognized File # E165989
- Case Material: Molded Plastic. UL Flammability Classification Rating 94V-0

### **Maximum Ratings**

- Operating Temperature: -55°C to +125°C
- Storage Temperature: -55°C to +150°C
- Typical Thermal Resistance Of 40°C/W Junction To Ambient

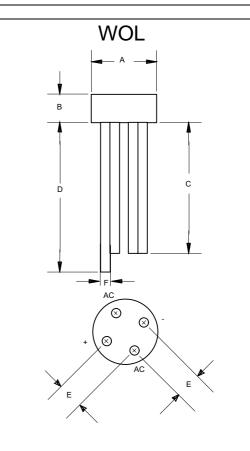
MCC	Device	Maximum	Maximum	Maximum
Catalog	Marking	Recurrent	RMS	DC
Number		Peak Reverse	Voltage	Blocking
		Voltage		Voltage
2W005	2W005	50V	35V	50V
2W01	2W01	100V	70V	100V
2W02	2W02	200V	140V	200V
2W04	2W04	400V	280V	400V
2W06	2W06	600V	420V	600V
2W08	2W08	800V	560V	800V
2W10	2W10	1000V	700V	1000v

### Electrical Characteristics @ 25°C Unless Otherwise Specified

Average Forward Current	$I_{F(AV)}$	2.0A	T <sub>J</sub> = 25°C
Peak Forward Surge Current	I <sub>FSM</sub>	60A	8.3ms, half sine
Maximum Forward Voltage Drop Per Element	V <sub>F</sub>	1.1V	I <sub>FM</sub> = 2.0A; T <sub>J</sub> = 25°C*
Maximum DC Reverse Current At Rated DC Blocking Voltage	I <sub>R</sub>	10μA 1mA	T <sub>J</sub> = 25°C T <sub>J</sub> = 100°C

<sup>\*</sup>Pulse test: Pulse width 300 µsec, Duty cycle 2%

## 2 Amp Single Phase Bridge Rectifier 50 to 1000 Volts

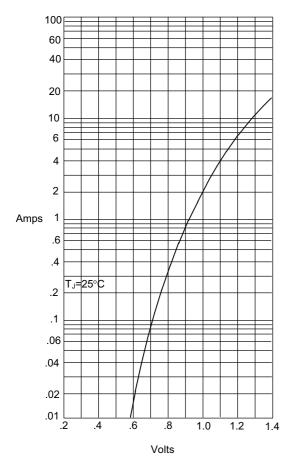


DIMENSIONS								
	INCHES		MM					
DIM	MIN	MAX	MIN	MAX	NOTE			
Α		.378		9.60				
В		.291		7.40				
С	1.000		25.40					
D	1.098		27.90					
Е	.180	.220	4.60	5.60				
F	.028	.032	0.71	0.81				

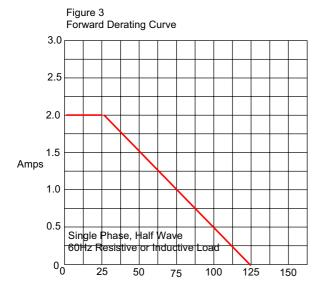


## 2W005 thru 2W10

Figure 1
Typical Forward Characteristics



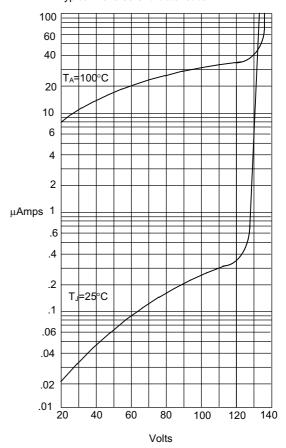
Instantaneous Forward Current - Amperes/ersus Instantaneous Forward Voltage - Volts



Average Forward Rectified Current - Amperes versus Case Temperature -  $^{\circ}\text{C}$ 

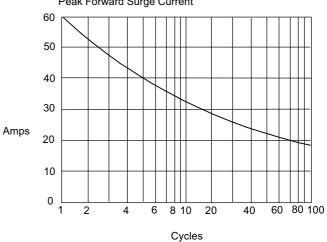
Micro Commercial Components

Figure 2
Typical Reverse Characteristics



Instantaneous Reverse Leakage Current - MicroAmperes*ersus* Percent Of Rated Peak Reverse Voltage - Volts

Figure 4 Peak Forward Surge Current



Peak Forward Surge Current - Amperesversus Number Of Cycles At 60Hz - Cycles



#### \*\*\*IMPORTANT NOTICE\*\*\*

Micro Commercial Components Corp. reserves the right to make changes without further notice to any product herein to make corrections, modifications, enhancements, improvements, or other changes.
Micro Commercial Components Corp. does not assume any liability arising out of the application or use of any product described herein; neither does it convey any license under its patent rights, nor the rights of others. The user of products in such applications shall assume all risks of such use and will agree to hold Micro Commercial Components Corp. and all the companies whose products are represented on our website, harmless against all damages.

#### \*\*\*APPLICATIONS DISCLAIMER\*\*\*

Products offer by *Micro Commercial Components Corp* . are not intended for use in Medical,

Aerospace or Military Applications.