



Micro Commercial Components 20736 Marilla Street Chatsworth CA 91311

Phone: (818) 701-4933 (818) 701-4939 Fax:

1N17 **THRU** 1N19

Features

- Lead Free Finish/RoHS Compliant(Note 1) ("P" Suffix designates RoHS Compliant. See ordering information) High Efficiency and High Current Capability
- Low Forward Voltage Drop and Low Power loss
- Metal Silicon junction, majority carrier conduction
- Epoxy meets UL 94 V-0 flammability rating
- Moisture Sensitivity Level 1
- Marking: Cathode band and type number

Maximum Ratings

- Operating Temperature: -55°C to +125°C
- Storage Temperature: -55°C to +125°C
- Typical Thermal Resistance: 50°C/W junction to Ambient
- For capacitive load. Derate current by 20%

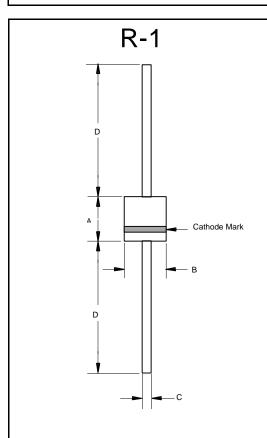
MCC Part Number	Maximum Recurrent Peak Reverse Voltage	Maximum RMS Voltage	Maximum DC Blocking Voltage
1N17	20V	14V	20V
1N18	30V	21V	30V
1N19	40V	28V	40V

Electrical Characteristics @ 25°C Unless Otherwise Specified

Average Forward Rectified Current	I _(AV)	1.0A	T _A = 90°C	
Peak Forward Surge Current	I _{FSM}	25A	8.3ms, half sine	
Maximum Instantaneous Forward Voltage 1N17 1N18 1N19	V_{F}	0.45V 0.55V 0.60V	I _{FM} = 1.0A; T _C = 25°C	
Maximum DC Reverse Current At Rated DC Blocking Voltage	R	0.5mA 10mA	T _C = 25°C T _C = 100°C	
Typical Junction Capacitance	CJ	110pF	Measured at 1.0MHz, V _R =4.0V	

Notes:1.High Temperature Solder Exemption Applied, see EU Directive Annex 7.

1.0 Amp Schottky **Barrier Rectifier** 20 to 40 Volts



DIMENSIONS						
5	INCHES		ММ			
DIM	MIN	MAX	MIN	MAX	NOTE	
Α	0.116	0.140	2.90	3.50		
В	0.091	0.102	2.30	2.60		
С	0.020	0.024	0.50	0.60		
D	0.787		20.00			

1N17 thru 1N19



FIG. I-FORWARD CURRENT DERATING CURVE

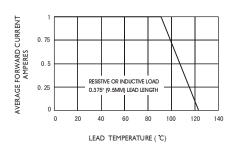


FIG.3-TYPICAL INSTANTANEOUS FORWARD CHARACTERISTICS

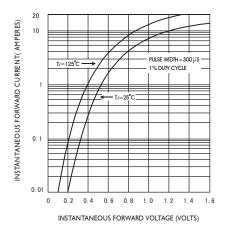


FIG.5-TYPICAL JUNCTION CAPACITANCE

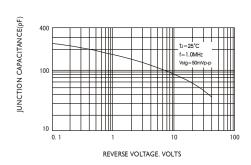


FIG.2-MAXIMUM NON-REPETITIVE PEAK FORWARD SURGE CURRENT

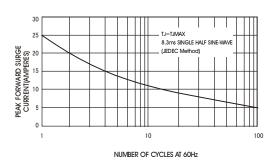


FIG.4-TYPICAL REVERSE CHARACTERISTICS

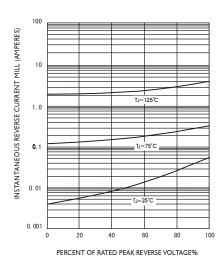
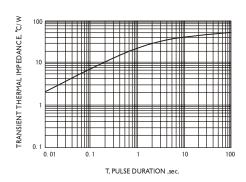


FIG.6-TYPICAL TRANSIENT THERMAL IMPEDANCE





Ordering Information :

Device	Packing		
Part Number-TP	Tape&Reel: 5Kpcs/Reel		
Part Number-AP	Ammo Packing: 3Kpcs/Ammo Box		

IMPORTANT NOTICE

Micro Commercial Components Corp. reserves the right to make changes without further notice to any product herein to make corrections, modifications, enhancements, improvements, or other changes. **Micro Commercial Components Corp.** does not assume any liability arising out of the application or use of any product described herein; neither does it convey any license under its patent rights, nor the rights of others. The user of products in such applications shall assume all risks of such use and will agree to hold **Micro Commercial Components Corp.** and all the companies whose products are represented on our website, harmless against all damages.

LIFE SUPPORT

MCC's products are not authorized for use as critical components in life support devices or systems without the express written approval of Micro Commercial Components Corporation.

CUSTOMER AWARENESS

Counterfeiting of semiconductor parts is a growing problem in the industry. Micro Commercial Components (MCC) is taking strong measures to protect ourselves and our customers from the proliferation of counterfeit parts. MCC strongly encourages customers to purchase MCC parts either directly from MCC or from Authorized MCC Distributors who are listed by country on our web page cited below. Products customers buy either from MCC directly or from Authorized MCC Distributors are genuine parts, have full traceability, meet MCC's quality standards for handling and storage. MCC will not provide any warranty coverage or other assistance for parts bought from Unauthorized Sources. MCC is committed to combat this global problem and encourage our customers to do their part in stopping this practice by buying direct or from authorized distributors.