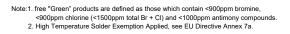



#### **Mechanical Data**

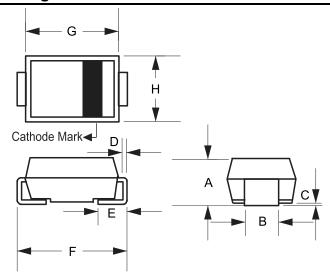
## Package 3D Photo

- Surface Mount Package
- Weight: 0.257 grams (Approximate)
- Moisture Sensitivity Level 1
- Halogen Free. "Green" Device (Note 1)
- Epoxy Meets UL 94 V-0 Flammability Rating
- Lead Free Finish/RoHS Compliant (Note2) ("P" Suffix Designates RoHS Compliant. See Ordering Information)





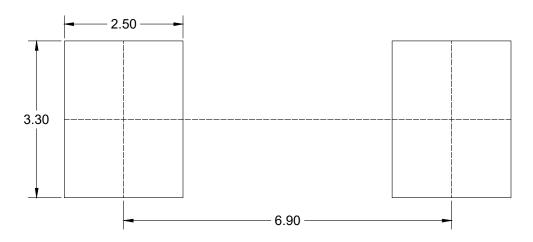
#### **Package Outline Dimensions**



DIMENSIONS							
DIM	INC	HES	M	IM	NOTE		
Dilvi	MIN	MAX	MIN	MAX	NOIL		
Α	0.079	0.103	2.00	2.62			
В	0.108	0.128	2.75	3.25			
С	0.002	0.008	0.051	0.203			
D	0.006	0.012	0.152	0.305			
Е	0.030	0.060	0.76	1.52			
F	0.305	0.320	7.75	8.13			
G	0.260	0.280	6.60	7.11			
Н	0.220	0.245	5.59	6.22			

## **Suggested Solder Pad Layout**

## Unit:mm



#### Notes:

- 1. The suggested land pattern dimensions have been provided for reference only.
- 2. For further information, please reference document IPC-7351A.



## **Packing Quantity**

Package	Tape Width (mm)	Reel Size (inch)	Reel Quantity	Carton Quantity
SMC	16	13	3000	42K

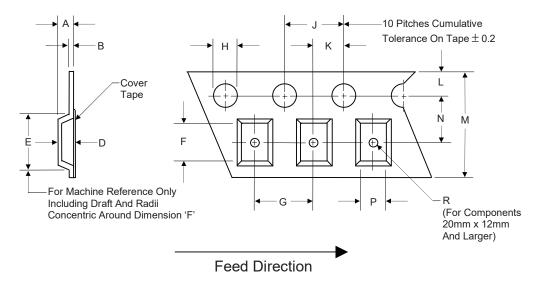
Note 1: These are minimum package quantities only. Minimum orders will differ. Contact the factory for more information on minimum order quantities.

Note 2: MCC Tape&reel products meets EIA-481 REV D specification.

## **Device Tape Orientation**

Package	Tape Width (mm)	Tape Orientation
SMC	16	Feed Direction

## **Embossed Carrier Tape Specifications**



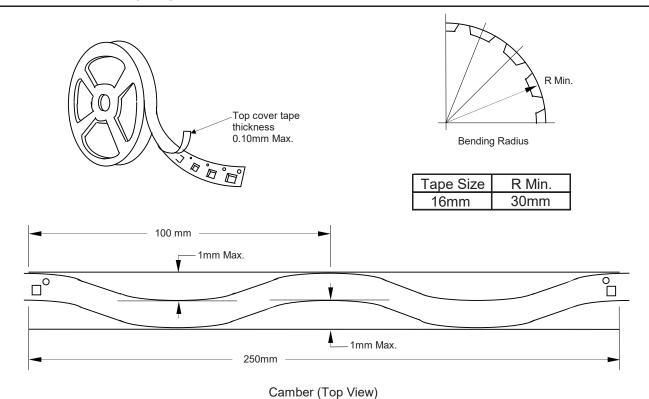
Tape Width	Н	L	J	В	D	F	Р
16mm	1.5	1.75	4.0	0.6		See Note 3	
(Tolerance)	+0.1/-0	±0.1	±0.1	Max	•	Jee Note 3	

Tape Width	E	R	N	А	K	М	G
16mm	12.1	1.5	7.5	6.5	2.0	16.0	8.0
(Tolerance)	Max	Min	±0.10	Max	±0.10	±0.3	±0.1

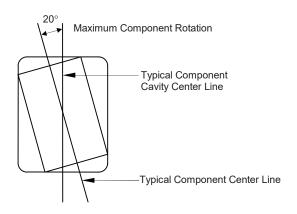
Note 3: D,E,F are determined by constant size. The clearance between the parrt and the tape cavity must be within 0.05mm min. to 0.90mm max. for 16mm tape.



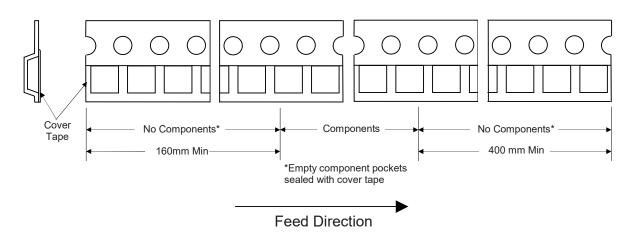
## **Embossed Carrier Tape Specifications**



Allowable camber to be 1mm/100mm non-accumulative over 250mm

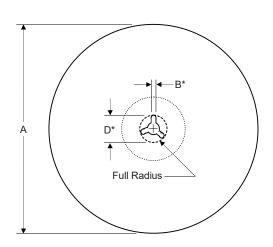


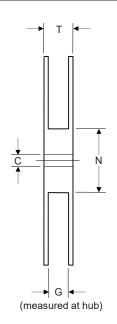
## **Start and Finish Specification**





# **Surface Mount Reel Specifictions**



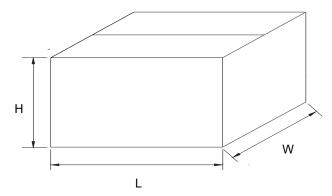


\* Drive spoke dimensions optional. If drive spoke is used then asterisked dimensions apply.

Tape Width	А	В	С	D	N	G	Т
16mm	360	1.5	13.0	20.2	55	16.4	22.4
(Tolerance)	Max	Min	±0.2	Min	Min	+2.0	Max

#### **Dimensions**

## **Carton Size**



Description	Dimension	Specification(mm typical)		
Length	L	355		
Width	W	345		
Heiaht	Н	315		